



INSTASHIATSU +® Your Personal Masseuse

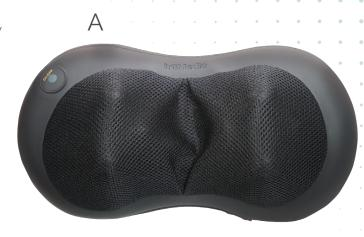
Pillow Massager With Heat **Instructions**

INCLUDED IN BOX

A. truMedic® InstaShiatsu+® Pillow Massager

B. A/C Adapter





*Photos and drawings are for illustrative purposes only.



PLEASE READ AND OBSERVE ALL SAFETY WARNINGS BEFORE USE AND KEEP THIS INSTRUCTION GUIDE HANDY.

- Unplug the truMedic® InstaShiatsu+® Pillow Massager immediately after use or before cleaning.
 Take care to completely turn off the unit before unplugging.
- Do not use the truMedic® InstaShiatsu+® Pillow Massager in humid or wet areas such as the bathroom, shower, tub, steam room, pool, or Jacuzzi.
- The truMedic® InstaShiatsu*® Pillow Massager is not intended for outdoor use or where moisture is present.
- If the truMedic® InstaShiatsu*® Pillow Massager becomes hot, unplug and let it cool down before
 resuming use.
- Only use this massager for its intended purpose, as outlined in this booklet. Additional parts should
 only be used at the recommendation of truMedic®.
- If your truMedic® InstaShiatsu+® Pillow Massager is damaged or malfunctioning, contact truMedic® for service immediately. Only use the power cord supplied with this unit and keep away from heat.
 Do not tamper with unit.
- Do not drop, throw, or carry the truMedic® InstaShiatsu+® Pillow Massager by the power cord.
- Do not insert any foreign objects into the truMedic® InstaShiatsu+® Pillow Massager.

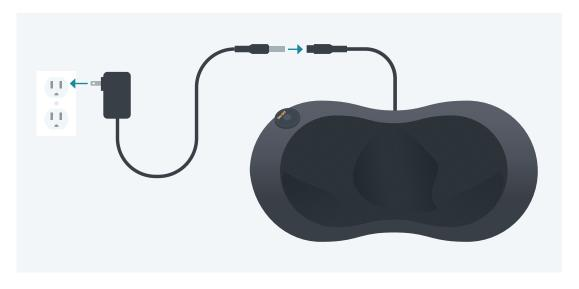


CONSULT YOUR PHYSICIAN REFORE USING THIS PRODUCT

- The truMedic® InstaShiatsu*® Pillow Massager is not a medical product and should not be used for any medical purpose.
- Children under the age of 8 or individuals lacking the mental or sensory capabilities to operate this
 product shouldn't do so without adult supervision.
- Consult your physician before using the truMedic® InstaShiatsu+® Pillow Massager if you are
 pregnant, are susceptible to skin allergies or infections, or are using a pacemaker or other implanted
 device.
- If you experience pain or discomfort while using this massager, discontinue use.
- Take care to keep clothing, hair, and jewelry away from the truMedic® InstaShiatsu+® Pillow Massager at all times while in use.
- This product SHOULD NOT be used on infants, unconscious persons, those with extremely sensitive skin, or those with blood circulation problems

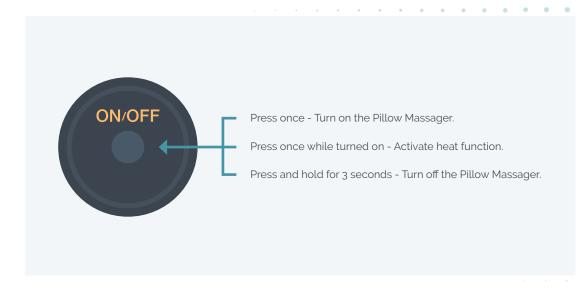
Features





Operation

- Connect the A/C adapter to the power cord attached to your truMedic® InstaShiatsu*® Pillow Massager.
- Plug the A/C adapter into a compatible outlet.



- Press the ON/OFF button once to begin your massage session. The truMedic® InstaShiatsu+® Pillow
 Massager has a built in Auto-Reverse function and will pause every minute to change the direction of
 massage.
- Press the ON/OFF button a second time to activate the Heat function.
- To turn off your massager, press and hold the ON/OFF button for 3 seconds.



Caring for your truMedic® InstaShiatsu+® Pillow Massager

- Ensure the device is turned off and unplugged before attempting to clean your truMedic® InstaShiatsu+® Pillow Massager.
- Do not use any abrasive or corrosive cleaning agents. Spot clean as necessary using a clean, damp cloth. Do not let the massager get wet at any time.
- When not in use, ensure that the truMedic® InstaShiatsu+® Pillow Massager is powered off and unplugged. Store the massager in a cool, dry place.

Specifications

Product Name: truMedic® InstaShiatsu+® Pillow Massager

Product Model: TM-IS-1000

Rated Voltage: DC12V

Rated Power Input: 24W

Rated Duration for Use: 15 minutes per session

Troubleshooting

Problem: The truMedic® InstaShiatsu+® Pillow Massager is making noises when in use.

Solution: A steady noise from the motor is typical when the massager is being used. If the massager makes any sudden loud or grinding noises, discontinue use and contact truMedic® for service.

Problem: The truMedic® InstaShiatsu+® Pillow Massager will not turn on.

Solution: Ensure the A/C adapter is plugged into the correct outlet and that the adapter is securely plugged into the power cord on the massager.

Problem: The truMedic® InstaShiatsu+® Pillow Massager suddenly shut off.

Solution: If the massager has been used for more than 15 minutes the automatic shut off feature has been activated to reduce the chance of overheating or injury. Wait 30 minutes and then attempt to use the massager again.

Have Questions? Call our toll-free hotline at (888) 264-1766 or visit support.trumedic.com

Warranty

truMedic® warrants this product against defects in materials and/or workmanship for a period of 6 Months from the date of purchase by the original purchaser. In the event of a valid claim within the Warranty Period, truMedic® will repair the defect or replace the unit at no charge, using new or refurbished replacement parts at its discretion. Proof of purchase is required prior to receiving service under this warranty.

Warranty service is available by calling truMedic® service at 888.264.1766 or via email at service@truMedic.com. Repairs/replacements must be authorized by truMedic® before service will be provided. You are responsible for delivery and the cost of delivery of the product to and from a truMedic® service center for replacement or repair as, per our instructions.

This warranty does not cover damage caused by failure to follow instructions, or damage caused by accident, abuse, misuse, fire, floods, earthquake or other external causes or damage caused by unauthorized repairs.

trumedic® shall not be liable for incidental or consequential damages resulting from the USE of this product, or arising out of any breach of this warranty. To the extent permitted by applicable law, trumedic® disclaims any and all statutory or implied warranties, including, without limitation, warranties of merchantability, fitness for a particular purpose and warranties against hidden or latent defects. If trumedic® cannot lawfully disclaim statutory or implied warranties, then to the extent permitted by law, all such warranties shall be limited in duration to the duration of this express warranty.

Some states disallow the exclusion or limitation of incidental or consequential damages or how long an implied warranty lasts, so the above exclusions or limitations may not apply to you. This warranty gives you specific legal rights and you may also have other rights, which vary from state to state.



YOU MUST REGISTER YOUR PRODUCT WITHIN 10 DAYS TO QUALIFY FOR A FREE UPGRADE TO YOUR WARRANTY FROM 6 MONTHS TO ONE FULL YEAR AT NO COST!

When you register, you become a VIP member and get these exclusive benefits:



FREE Extended Warranty from 6 months to one full year at NO CHARGE!

V

Discount on new product releases

HAVE QUESTIONS? Give us a call on our

toll-free hotline 888-264-1766

Thank you! We Look forward to welcoming you into the VIP User's Group today!

Team truMedic®

FCC Statement:

CAUTION: Modifications not approved by the party responsible for compliance could void user's authority to operate the equipment.

NOTE: This equipment has been tested and found to comply with the limits for a Class B digital device, pursuant to Part 15 of the FCC Rules. These limits are designed to provide reasonable protection against harmful interference in a residential installation. This equipment generates, uses and can radiate radio frequency energy and, if not installed and used in accordance with the instructions, may cause harmful interference to radio communications. However, there is no guarantee that interference will not occur in a particular installation. If this equipment does cause harmful interference to radio or television reception, which can be determined by turning the equipment off and on, the user is encouraged to try to correct the interference by one or more of the following measures:

- · Reorient or relocate the receiving antenna.
- Increase the separation between the equipment and receiver.
- · Connect the equipment into an outlet on a circuit different from that to which
- the receiver is connected.
- · Consult the dealer or an experienced radio/TV technician for help.

IMPORTANT SAFETY INSTRUCTIONS

Read all instructions before using this household appliance.

When using an electrical appliance, basic precautions should always be followed, including the following:

DANGER

To reduce the risk of electric shock:

- Always unplug this appliance from the electrical outlet immediately after using and before cleaning.
- Do not reach for an appliance that has fallen into water. Unplug immediately.
- Do not use while bathing or in a shower.
- Do not place or store appliance where it can fall or be pulled into a tub or sink. Do not place in or drop into water or other liquid.

WARNING

To reduce the risk of burns, fire, electric shock, or injury to persons:

- An appliance should never be left unattended when plugged in. Unplug from outlet when not in use, and before putting on or taking off parts.
- Do not operate under blanket or pillow. Excessive heating can occur and cause fire, electric shock, or injury to persons.
- Close supervision is necessary when this appliance is used by, on, or near children, invalids, or disabled persons.
- Use this appliance only for its intended use as described in this manual. Do not use attachments not recommended by the manufacturer.
- Never operate this appliance if it has a damaged cord or plug, if it is not working properly, if it has been dropped or damaged, or dropped into water. Return the appliance to a service center for examination and repair.
- Do not carry this appliance by supply cord or use cord as a handle.

- Keep the cord away from heated surfaces.
- Never operate the appliance with the air openings blocked. Keep the air openings
 free of lint, hair, and the like. Never operate on a soft surface such as a bed or couch
 where the air openings may be blocked.
- Never drop or insert any object into any opening.
- Do not use outdoors.
- Do not operate where aerosol (spray) products are being used or where oxygen is being administered.
- · To disconnect, turn all controls to the off position, then remove plug from outlet.
- Do not use massager in close proximity to loose clothing or jewelry.
- · Keep long hair away from massager while in use.

SAVE THESE INSTRUCTIONS





TruCore Distributors, Inc.

252 Indian Head Rd. Kings Park, NY 11754

TFI #: (888) 264-1766

E-MAIL: service@truMedic.com WFBSITF: www.truMedic.com









@truMedic Massage

v1.JAN2017